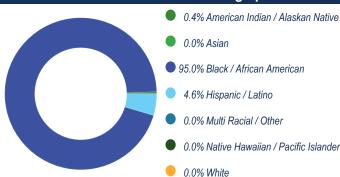


WILLIAM D. KELLEY SCHOOL

2021-22 SCHOOL PROGRESS REPORT ON **EDUCATION AND EQUITY**

School Code | 4560 Sector | District Network | Network 11 Principal Name | Ms Crystal Edwards Address I 1601 N 28th St Phone | 215-400-7370 Website | kelley.philasd.org/ Report Type | K-8 School Grades in Report | K-8 Admissions Category | Neighborhood Turnaround Model | N/A Receives HS Report | No Oct 1 Enrollment | 239

Student Enrollment and Demographics



270

Total Number of Students Served for 10+ Davs Over the Year

0.0%

% English Learners

16.7%

% Students with IEPs

90.4%

% Economically Disadvantaged

Student Attendance

23.7%

of Instructional Days

% Students Attending at Least 95%

45.2%

% Students Attending at Least 90% of Instructional Days

Score Level

Level 5

Performance

At or Above Target in 1 out of 6 Eligible Metrics 16.7 %

Improvement

Insufficient Data for Score

Goal Performance (All Students)

GOAL 1 | PSSA ELA % of Students Proficient or Advanced (Grades 3-8)

Score: 23.4 %

-19.1 pts from 2021-2022 target

NOT MEETING

no data prior year

GOAL 2 | PSSA ELA % of Students Proficient or Advanced (Grade 3)

Score: 18.0 %

-21.3 pts from 2021-2022 target

NOT MEETING

no data prior year

GOAL 3 | PSSA Math % of Students Proficient or Advanced (Grades 3-8)

Score: 6.7 %

-22.0 pts from 2021-2022 target

NOT MEETING

no data prior year

Meeting Target

Not Meeting Target

American Indian / Alaskan Native

Insufficient Data for Score

Performance

Insufficient Data for Score

Improvement

Level

Asian

Insufficient Data for Score

Insufficient Data for Score

Black / African American

Insufficient Data for Score

Insufficient Data for Score

Hispanic / Latino

Insufficient Data for Score

Insufficient Data for Score

Multi Racial / Other

Insufficient Data for Score

Insufficient Data for Score

Native Hawaiian / Pacific Islander

Insufficient Data for Score

Insufficient Data for Score

White

Insufficient Data for Score

Insufficient Data for Score

English Learners

Insufficient Data for Score

Insufficient Data for Score

Students with IEPs

Insufficient Data for Score

Insufficient Data for Score

Economically Disadvantaged

Insufficient Data for Score

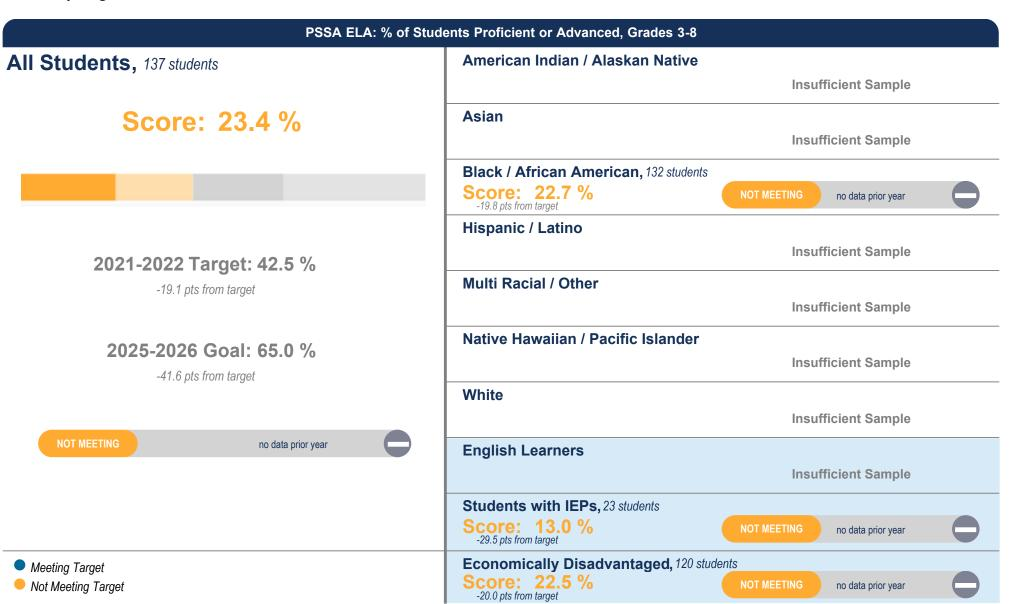
Insufficient Data for Score

Reading/ELA: Every Student Reads On or Above Grade Level

Goal 1 - Reading Grades 3-8

School Code | 4560 School Name | William D. Kelley School

Goal 1: The percentage of students in grades 3-8 who are proficient on the state ELA assessment will grow from 35.7% in August 2019 to 65.0% by August 2026

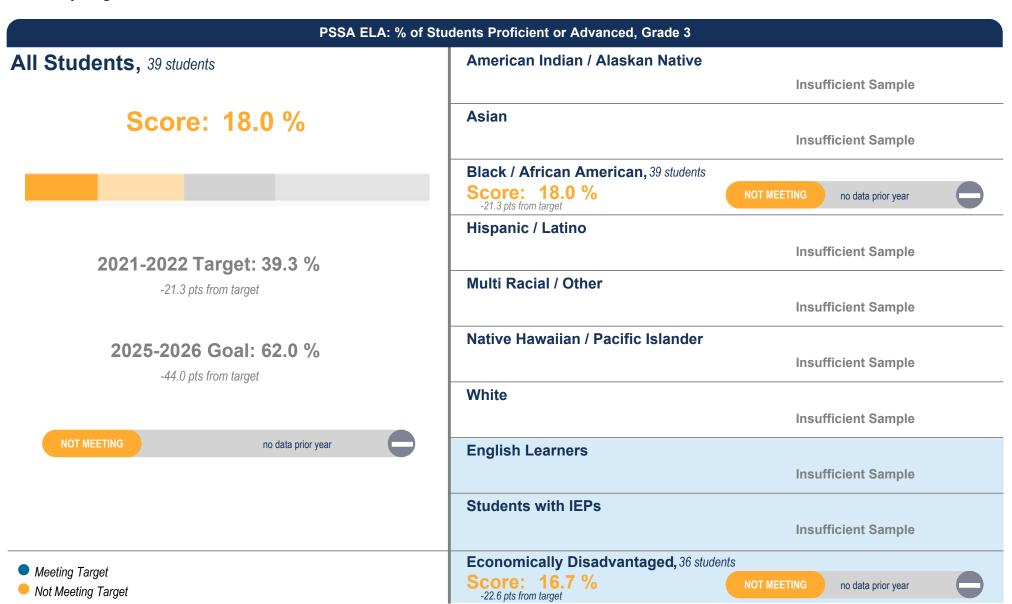


Reading/ELA: Every Student Reads On or Above Grade Level

Goal 2 - Reading Grade 3

School Code | 4560 School Name | William D. Kelley School

Goal 2: The percentage of 3rd grade students who are proficient on the state ELA assessment will grow from 32.5% in August 2019 to 62.0% by August 2026

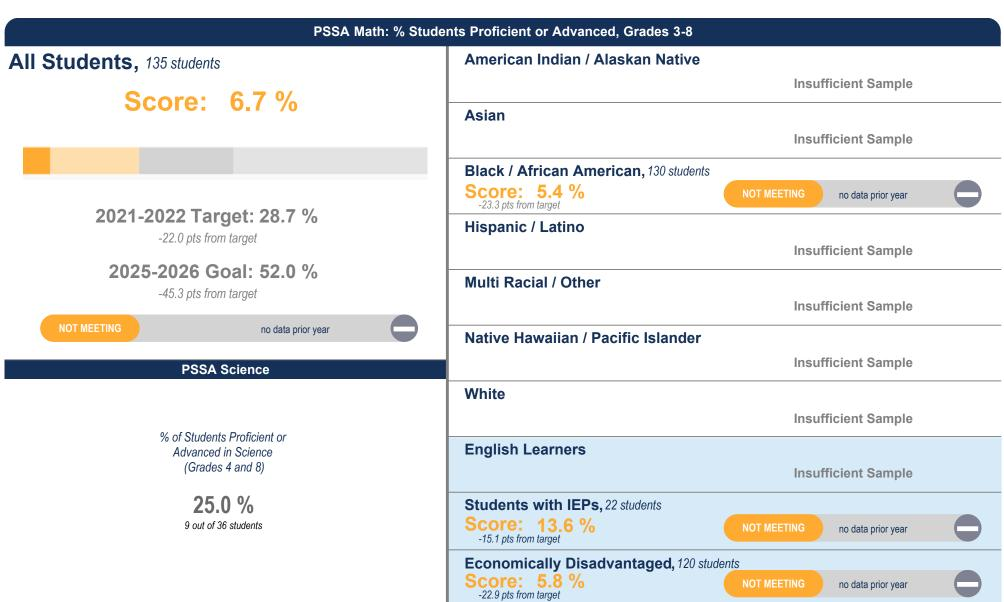


Math & Science: Every Student Performs On or Above Grade Level

Goal 3 - Math Grades 3-8

School Code | 4560 School Name | William D. Kelley School

Goal 3: The percentage of students in grades 3-8 who are proficient on the state Math assessment will grow from 21.6% in August 2019 to 52.0% by August 2026



Guardrail 1 - Welcoming and Supportive Schools

School Code | 4560 School Name | William D. Kelley School

Guardrail 1: Every school will be a safe, welcoming and healthy place where our students, staff and community want to be and learn each day. This means that our schools will be: 1) environmentally safe and clean; and 2) spaces with inclusive climates that provide students with access to robust social, emotional, and mental health supports.

School Climate Score	School Climate Survey			
Insufficient Sample	Insufficient Sample Insufficient Sample Student Rating Parent Rating Teacher Rating			
School Instruction Score	School Instruction Survey			
Insufficient Sample	Insufficient Sample Insufficient Sample Student Rating Parent Rating Teacher Rating			







Yes

School Has at Least 2 Behavioral/Mental Health Support FTEs per 500 Students

Guardrail 1 - Welcoming and Supportive Schools

School Code | 4560 School Name | William D. Kelley School

Guardrail 1: Every school will be a safe, welcoming and healthy place where our students, staff and community want to be and learn each day. This means that our schools will be: 1) environmentally safe and clean; and 2) spaces with inclusive climates that provide students with access to robust social, emotional, and mental health supports.

% of Students Attending at	Least 95% of Instructional Days	% of Students Atten	% of Students Attending		
Students: 270 Students		Greater Than 95% of Instructional Days	23.7 %		
Scoi	e: 23.7 %	90-95% of Instructional Days	21.5 %		
		85-90% of Instructional Days	18.5 %		
2021-2022 Target: 52.9 % -29.2 pts from target	2025-2026 Goal: 60.0 % -36.3 pts from target	80-85% of Instructional Days	13.0 %		
NOT MEETING	no data prior year	Less than 80% of Instructional Days	23.3 %		
% of Students Attending at	Least 90% of Instructional Days	Additional Metric	es		
Students: 270 Students Scol	re: 45.2 %	46.7% % of Teachers Attending at Least 95% of Work Days (Cumulative)	64.3% Teacher Annual Retention 0.0% % of Teachers Receiving a Distinguished MMS Rating		
2021-2022 Target: 82.3 % -37.1 pts from target	2025-2026 Goal: 94.0 % -48.8 pts from target	100.0% % of Teachers Receiving a			



Guardrail 2 - Enriching and Well-rounded School Experiences

Guardrail 3 - Partnering with Parents / Family Members

School Code | 4560 School Name | William D. Kelley School

Guardrail 2: Every student will have a well-rounded education with co-curricular opportunities, including arts and athletics, integrated into the school experience.

Guardrail 3: Every parent and guardian will be welcomed and encouraged to be partners in their child's school community.

% of Students Participating in Visual / Performing Arts **School Relationship Score** % of Students Participating in Visual / Performing Arts **Insufficient Sample** 99.0 % 202 out of 204 students **Additional Metrics** Yes School Has a SAC/Parent Advisory Group Yes School Has a SAC/Parent Advisory Group That Meets Regularly Meeting Target Number of SAC/Parent Advisory Group Not Meeting Target Meetings

Guardrail 4 - Addressing Racist Practices

School Code | 4560 School Name | William D. Kelley School

Guardrail 4: Our students' potential will not be limited by practices that perpetuate systemic racism and hinder student achievement.

	Suspension Disproportionality			% of Students Receiving	g Zero Out-of-Sch	ool Suspensions
	% of Enrollment (Total Enrollment)		% of Suspensions Given to Each Subgroup	All Students: 270 Students		
All Students	(239)					
American Indian / Alaskan Native	0.4 %	(1)	0.0 %	97.8 %		
Asian	0.0 %	(0)	0.0 %			
Black / African American	95.0 %	(227)	100.0 %	2021-2022 Target: 95.0 % 2.8 pts above target		026 Goal: 95.0 % 2.8 pts above target
Hispanic / Latino	4.6 %	(11)	0.0 %	MEETING	no data pi	rior year
Multi Racial / Other	0.0 %	(0)	0.0 %	2026 GOAL	no data pi	lot year
Native Hawaiian / Pacific Islander	0.0 %	(0)	0.0 %	% of Students Qualified to	Attend Criteria-l	Based High Schools
White	0.0 %	(0)	0.0 %	_ All Students Afric	Black / can American	Hispanic / Latino
English Learners	0.0 %	(0)	0.0 %		Insufficient Sample	Insufficient Sample
Students with IEPs	16.7 %	(40)	33.3 %			
Economically Disadvantaged	90.4 %	(216)	100.0 %	Meeting TargetNot Meeting Target		